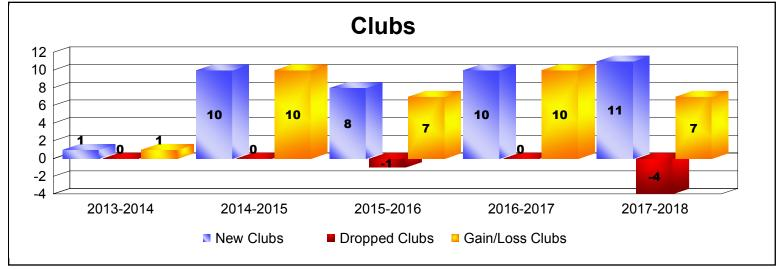
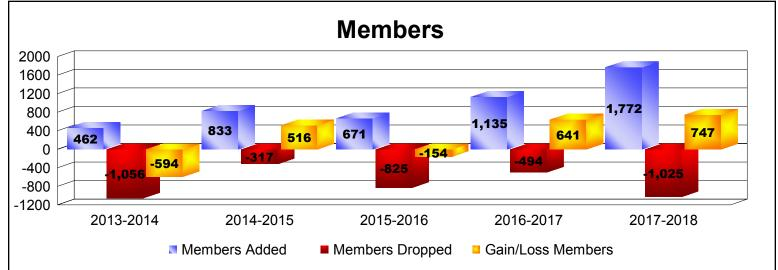
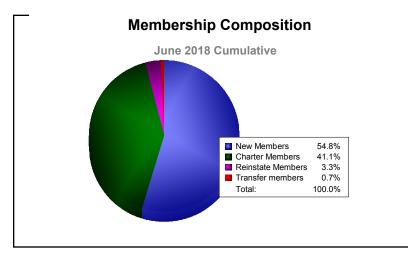
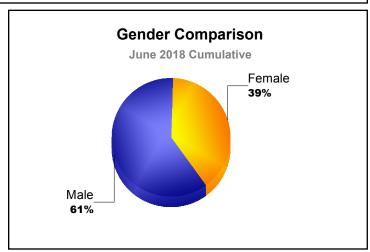
District 3233G1 As of June 2018 Cumulative

Year	New Clubs	Dropped Clubs	Gain/ Loss Clubs	New Members	Charter Members	Reinstate Members	Transfer Members	Total Member Added	Total Members Dropped	Gain/ Loss Members
2013-2014	1	0	1	340	59	58	5	462	-1056	-594
2014-2015	10	0	10	478	249	98	8	833	-317	516
2015-2016	8	-1	7	389	247	25	10	671	-825	-154
2016-2017	10	0	10	835	228	50	22	1135	-494	641
2017-2018	11	-4	7	971	729	59	13	1772	-1025	747
Average	8	-1	7	603	302	58	12	975	-743	231









MBR0065 Page 1 of 1 8/27/2018 9:25:58AM